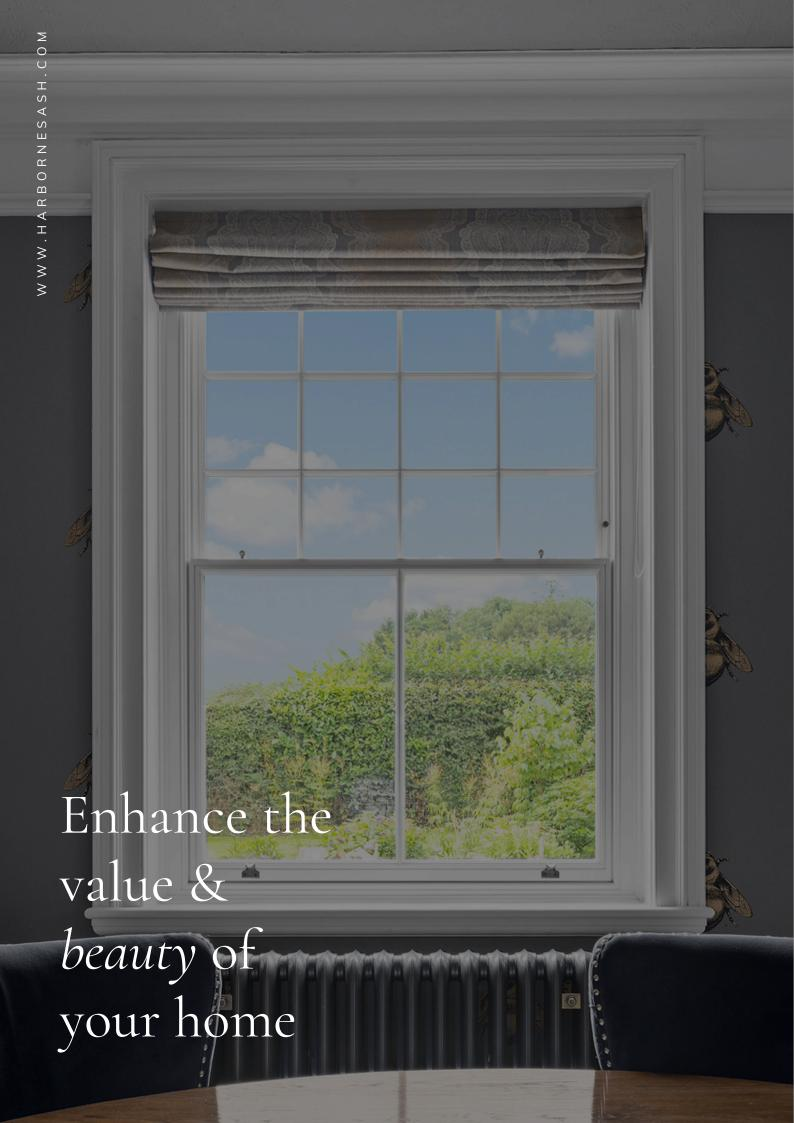
THE HARBORNE SASH WINDOW COMPANY



Experts in Windows & Doors

FOR MODERN & PERIOD PROPERTIES



Your property is so much more than a house: it's probably your single biggest asset, your pride and joy, and above all - it's your home.

There's no doubt that an inappropriate choice of window can ruin the aesthetic appeal and impact of your home. As you will appreciate, it can also detract from your property's market value.

At The Harborne Sash Window Company we specialise in the sympathetic replacement of traditional windows and doors, and in the creation of discreet period-perfect double-glazed reproductions.

No matter what your period project, or the finish you have in mind, you can rely on The Harborne Sash Window Company to provide the right solution. n. Our goal is to advise and install the most elegant, authentic, and energy efficient period windows in the world.

Casement Windows

If you live in a period home there's no need to sacrifice grace for efficiency. Our reproduction windows elegantly capture the look and feel of the period style, but with the kind of energy efficiency and minimal maintenance that a modern homeowner demands.

As well as saving you energy now, they could stop your home from being energy downgraded should you come to sell. What's more, you'll find attention to detail in every single feature – every accessory we make is as individual as your home, adding a certain sophistication to your living space.

If you own a period home you're probably resigned to the idea of having to lose energy through your windows and doors. However, it doesn't have to be that way. The Harborne Sash Window Company is proud to offer a unique selection of reproduction windows and doors that are so authentically styled they're approved for use even in conservation areas and are specially designed to match the charm and refinement of your property.

From 'monkey tail' locking handles to a choice of Ovalo Georgian bars, or an authentic putty line finish, we always go the extra mile to ensure that every detail is just right.









Sash Windows

Simple in design, elegant in proportion, the sash window is one of the most beautiful and efficient styles ever made.

Trouble is, original examples can also lead to unwanted drafts and poor sound insulation. At The Harborne Sash Window Company, our mission has been to combine traditional British craftsmanship with 21st century standards of performance.

By faithfully blending the beauty, proportions and elegance of original sash windows, traditionally styled with weights and pulleys or more modern techniques, we can deliver an authentic sash window that meets all of the latest building requirements – and loses none of its charm.

Our skilled craftsmen ensure that every window performs on all counts – energy efficient, sound proof, secure glazed with low 'e' toughened or laminated safety glass, and minimal maintenance.

Choosing a Harborne Sash Window solution is so much more than a cosmetic enhancement – it's a rock-solid investment that protects the integrity – and therefore the value – of your home.

It really couldn't be easier to restore your home to its former glory.





Simple in design, elegant in proportion, the sash window is one of the most beautiful and efficient styles ever made.



Unique Styles & Shapes



Sash windows can be manufactured in just about any style or shape you require; remember, it's you home. Terraced house or gloriously detached Victorian villa, The Harborne Sash Window. Company can craft a window to harmonise with

every period property. Features include deep bottom rails, continuous horns, concealed gaskets and authentic Georgian bars; our windows replicate the proportions of the original sash windows meticulously.



Bay Windows

Bay windows have featured prominently in British architectural history for centuries and enjoyed a particular Renaissance during the Victorian era. They can be found on properties across all eras and thus will suit a home of any period, the key is selecting the right window.

Usually compromising of between 3 and 7 individual facets, bay windows can be either squared or curved and depending on the style of the house, constructed in sash or casement windows.

Given their size, bay windows allow a plethora of light to flood in to the room whilst on the inside giving the illusion of greater space.

Given their importance to the aesthetics of a property, bay windows often have unique designs with curved astragal bars, or bespoke stained glass units. Our bay windows delicately reproduce these features and we have a specialist stained glass expert, who using traditional techniques, can faithfully replicate the original design.







Entrance Doors

A bespoke front door adds real style and character to your home – making it more than just a convenient way to enter.

At The Harborne Sash Window Company, we can help you combine the practicality and security of a modern door – with the stunning looks of a traditional welcoming entrance.


No matter whether you prefer an individually designed hardwood timber front door with oversized doctors door knocker, centre octagonal door pull and large Victorian letter box; or the highly durable, low maintenance appeal of a composite front door, each new addition will add greater security, character and value to your home.

We have an extensive range of styles to suit properties of any era, from traditional to contemporary. Every style of Entrance Door is available hand-finished in hundreds of traditional shades and timber stains. RAL colours shades including and complementary to those from the Farrow & Ball and Fired Earth paint ranges. We also offer the option to vary the colour on the inside of the door, so that it can match your internal decor.





Door Drawings



Bi-Fold, French & Patio Doors

Opening up your living space and bringing the outdoors closer, our practical yet beautiful range of French Doors, Bi-Fold Doors and Patio Doors are a joy to use and can enhance both your home and lifestyle.

French doors can open inwards or outwards, Bi-Folds can stack neatly inside or outside and Patio doors slide effortlessly, all authentically styled in either traditional or contemporary designs, with a wide range of fixtures and paint colours. We are sure to find the perfect solution for your home.

Constructed to the same exacting standards as our windows, with timber guaranteed for decades, our door sets incorporate a host of technical innovations for absolute peace of mind. These beautiful doors are factory glazed and have factory applied paint finishes, ensuring a long life and low maintenance.

AVAILABLE IN





IMBER ALUMINIUM





Steel-Look Aluminium Doors

Beautiful aluminium doors for both the inside and outside of your home. Custom made to your specific requirements, down to the very last detail, designed and manufactured in Great Britain from the highest quality components.

Divide your internal space with a classic Georgian style statement. Sleeker and more modern than many other designs in the market today, the internal door range provides a bespoke and classic way to divide your space.

We have some of the slimmest aluminium sliding doors on the market, allowing for some of the largest glass expanses to be achieved to offer uninterrupted views whilst not compromising on quality or thermal performance.

Our artisan aluminium bifold doors provide a completely uninterrupted view when open, allowing flexibility to enjoy indoor and outdoor spaces as one.




Roof Lanterns

Roof lanterns add a stunning architectural piece to your home. Our timber roof lanterns are designed for traditional properties where their large timber rafters and decorative finials add the authenticity of an Edwardian or Victorian style lantern with the modern performance you require.







Orangeries

Welcome to our collection of stylish living spaces where classic orangeries meet a modern touch. Orangeries, dating back to the 17th century in Europe, were initially built to protect citrus trees from the cold. Our orangeries take inspiration from these historical structures but with a contemporary twist.





Shutters

Plantation shutters are a brilliant and effective way of controlling the light entering the room whilst also looking visually stunning. They can either be full height, running up the very top of your window or of café style, which run to only a specified height, often halfway or to a transom detail on the window.





Colour Choices

Our standard paint palette includes many popular traditional shades such as our French Grey, Cream and Off White. we are also able to offer a range of colours that complement those from well-known paint brands such as the Farrow & Ball and Fired Earth ranges, as well as being able to match to any standard RAL colour.

Our service opens up a world of possibilities and allows the careful co-ordination of windows and doors to the wider interior colour scheme. Remember too that dual colour is also possible – with items finished in different shades internally to externally





Listed Buildings

We have assisted homeowners with buildings from a host of historical periods to meet the planning, conservation and preservation rules for their particular area with authentically designed timber windows and doors.

Our aim is to provide timber windows and doors that not only satisfy these rules but also enhance your home — improving insulation, sound proofing and day-to-day operation — whilst maintaining an authentic appearance for many, many years to come.

Choosing the most appropriate windows and doors is one of the most important decisions you will make for your home. This is never more poignant than when dealing with properties of conservation and listed status. Windows and doors are among the most obvious components contributing to a building's style and appearance, so ensuring that these are correct, both from the perspective of aesthetics and regulatory compliance, is vital.



Historical Preservation with Modern Standards



The Next Stage

Should you have a style in mind, or simply have a project that you would like to discuss, the next stage is easy – just give us a call.

One of our skilled surveyors will be happy to visit and carefully assess your home. Thanks to their expert knowledge, and your personal requirements, they will be able to take you through all of your available options and make a highly considered recommendation.

Once a decision has been made on style and budget, installation is performed by our own highly skilled team of craftsmen. It's their role to ensure that the level of care and attention that you have received so far continues right until the very end. Nothing is overlooked.

We hope to be of service to you soon.

S	
⊃	0121 427 8800
\vdash	
O	info@harbornesash.com
⋖	
9 ∀ ⊢ Z	www.harbornesash.com
Z	
0	
Ö	







QUALITY

MATERIALS & HARDWARE

ENERGY EFFICIENT

WE USE ONLY PROVEN TOP QUALITY TO REDUCE HEATING COSTS AND TO IMPROVE COMFORT LEVELS





SECURITY

ADVANCED LOCKING MECHANISMS

BESPOKE DESIGN

OUR PRODUCTS FEATURE THE MOST EVERYTHING IS DESIGNED TO SUIT THE TYPE AND STYLE OF A PROPERTY

CONSULT | DESIGN | INSTALL

OUR GUARANTEES

FUNGAL & INSECT

SEALED UNIT

10

HARDWARE

WORKMANSHIP

10

10

12

OUR SHOWROOMS

Our showrooms have many samples of our products on display, along with lots of other resources that will help you with your project.

HARBORNE

36a Northfield Road Harborne Birmingham B17 0SU 0121 427 8800 info@harbornesash.com

LEAMINGTON SPA

4 Park Street
Leamington Spa
Warwickshire
CV32 4QNU
01926 278800
info@timberwindowsleamington.com



Experts in Windows & Doors

FOR MODERN & PERIOD PROPERTIES